

Daily Derivatives & Market Report

CONTENTS

Page No.	Particulars
2	Market Summary
3	Nifty Futures – Derivatives Snap
4	Bank Nifty Futures – Derivatives Snap
5	Activity in Nifty Options
6	What do Nifty Technical suggest
7	Derivative Analysis
8	Disclaimer

Index Trend Analysis

Pivot(Daily)	Close	S2	S1	Pivot	R1	R2	Daily	Weekly	Monthly
Nifty	11789	11716	11752	11812	11849	11908	Neutral	Buy	Buy
Sensex	39395	39164	39279	39477	39593	39791	Neutral	Buy	Buy
Nifty Futures	11844	11775	11809	11863	11897	11951	Buy	Buy	Buy
Bank Nifty	31105	30910	31008	31158	31256	31407	Buy	Buy	Buy
CNX IT	15936	15795	15866	15976	16046	16156	Neutral	Neutral	Buy
CNX Midcap	17654	17544	17599	17672	17727	17800	Neutral	Neutral	Neutral
CNX Small Cap	6200	6165	6183	6206	6224	6248	Neutral	Sell	Sell



Market Summary

Domestic Indices	Close	Points	% Chg
SENSEX	39394.6	-191.8	-0.5
NIFTY	11788.9	-52.7	-0.5
MIDCAP	14808.3	-44.5	-0.3
SMLCAP	14239.3	-10.1	-0.1
BSEFMC	11361.9	29.5	0.3
AUTO	17904.2	-104.6	-0.6
POWER	2093.9	0.5	0.0
REALTY	2201.4	12.7	0.6
BSE IT	15654.1	-47.5	-0.3
BANKEX	34971.9	-207.7	-0.6
OILGAS	14803.3	-100.3	-0.7
METAL	11107.2	-127.2	-1.1

Currency Futures	Close	Pre. Pts	% Chg
29-July-19 EUR-INR	79.02	79.07	-0.07
29-July-19 USD-INR	69.27	69.34	-0.10
29-July-19 GBP-INR	88.05	88.25	-0.23
29-July-19 JPY-INR	64.46	64.45	0.02

Advance/ Decline	Adv	Dec	Un Ch.
NSE	822	974	104
BSE	1131	1400	154

FII/DII Capital Mkt*	Buy	Sell	Net
FII	5175	5689	(514)
DII	3052	2870	182

^{*}NOTE: - FII AND DII data figure is provisional

Market Commentary

Indian equity bourses witnessed fall for the second straight day on Friday, with Sensex and Nifty closing lower by around 200 and 50 points respectively. Markets made a slightly higher opening of the day, as the Reserve Bank of India (RBI) in its bi-annual Financial Stability Report (FSR) stated that the financial system remains stable despite some dislocation of late. It said the proportion of commercial lenders' non-performing assets (NPAs) may fall slightly to 9% by March 2020. However, key indices soon turned negative, with a report that India's monsoon rains were below average for the fourth straight week, with rainfall scanty over central and western parts of the country in the week ended on June 26, raising concerns about major crop production and the impact on the nation's economy.

Markets extended their losses in late afternoon deals, as Governor Shaktikanta Das called for more cooperation between the government and the Reserve Bank to help boost the sagging growth engine and to ensure systemic stability. A dip in consumption and private investment has exerted pressure on the fiscal math. Some concerns also came after the Directorate General of GST intelligence (DGGI) detected good and services tax (GST) evasion amounting to Rs 300 crore across Nagpur zone, which includes Vidarbha, Marathwada and Nasik regions of Maharashtra. Besides, industry body FICCI's National Committee on Transport Infrastructure and the Consulting Engineers Association of India (CEAI) said that Union Ministry of Finance should re-look at its Goods and Service Tax collection regime for Consulting and service-providing sector.

Market Turnover & FII Derivative Data

Market TO	Current	Previous	Net%
BSE CASH	2072	2725	(24)
NSE CASH	31226	43234	(28)
NSE FO	617278	2655483	(77)

FII Derivatives	Buy	Sell	Net
Ind. Futures	2086	2522	(436)
Ind. Options	124949	124811	138
Stk. Futures	10307	9946	361
Stk. Options	3955	3914	41



27-Jun

28-Jun

26-Jun

Nifty Futures

-0.10%

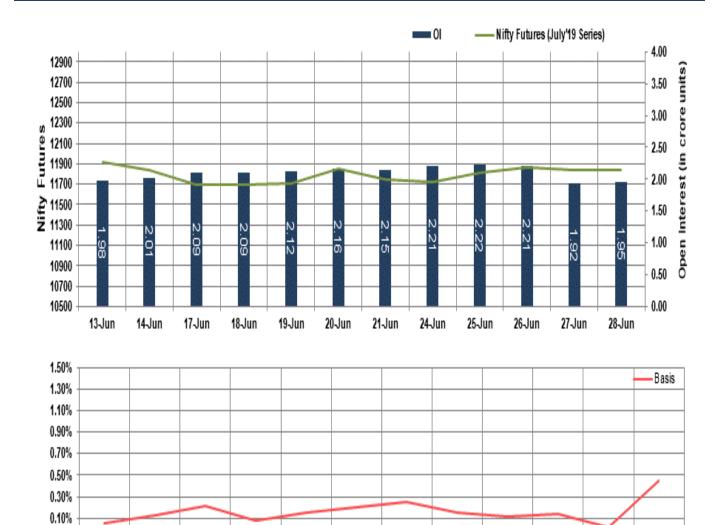
13-Jun

14-Jun

17-Jun

18-Jun

19-Jun



Monday, July 01, 2019 3

20-Jun

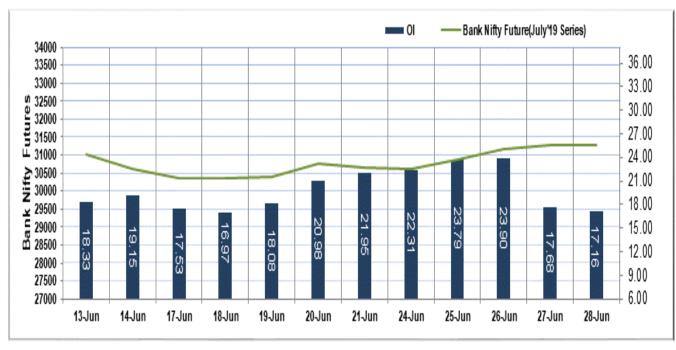
21-Jun

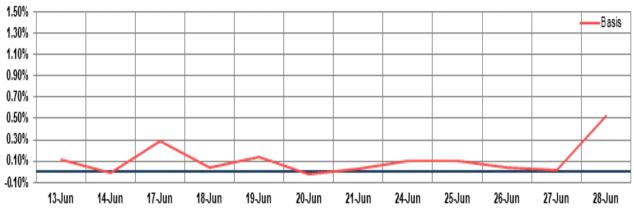
24-Jun

25-Jun

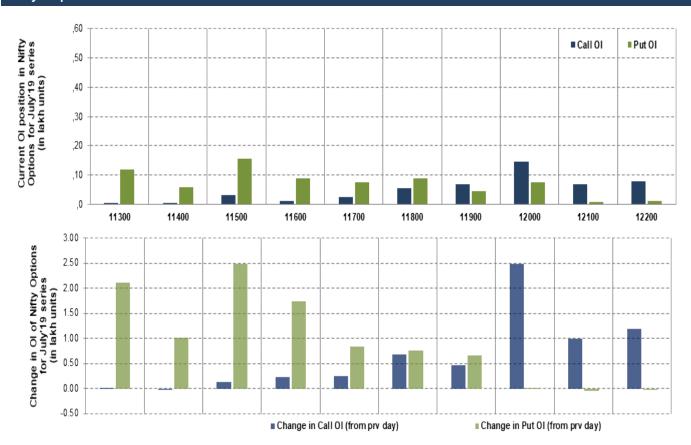


Bank Nifty Futures





Nifty Options



Note – Change in OI of Nifty Options refers to change from previous trading day Source-NSE, SIHL Derivatives Research (Institutional Equities)

- → Among Nifty calls 12,000 SP from the July month expiry was the most active call with an addition of 0.25 million in open interest.
- → Among Nifty puts, 11,500 SP from the July month expiry was the most active put with an addition of 0.25 million open interests.
- → The maximum OI outstanding for Calls was at 12,000 SP (1.44mn) and that for Puts was at 11,500 SP (1.55mn)



Nifty Technical & Indices Levels



Nifty Cash prices have settled at 11788.85 down by 0.45 percent from the previous close. On the upper side it has resistance of 11850 and 11900 levels, while lower side it has support of 11750 and 11700 levels. Intraday traders should be cautious and take position accordingly.



Fresh Longs ↑Open Interest ↑ Price								
Scrip	Prev. OI	Cur. OI	% Chg. OI	LTP	Price % Chg			
CANBK	96,60,000	1,14,18,000	18.20	286.60	2.27			
RECLTD	2,81,58,000	3,03,48,000	7.78	166.05	1.00			
GAIL	2,28,08,180	2,42,99,040	6.54	313.40	1.42			
BANKBARODA	6,14,34,000	6,53,53,500	6.38	122.40	0.08			
Short-Covering ↓ Open Interest	Price							
Scrip	Prev. OI	Cur. OI	% Chg. OI	LTP	Price % Chg			
APOLLOHOSP	14,71,500	14,40,500	-2.11	1364.85	3.14			
PNB	10,55,25,000	10,31,24,000	-2.28	80.05	1.97			
CESC	12,17,600	11,74,400	-3.55	788.85	0.05			
ICICIPRULI	41,80,500	39,55,500	-5.38	388.75	3.83			
Fresh Shorts ↑ Open Interest ↓ P	rice							
Scrip	Prev. OI	Cur. OI	% Chg. OI	LTP	Price % Chg			
DHFL	1,78,04,000	2,39,04,000	34.26	62.65	-14.99			
RELCAPITAL	92,43,000	1,14,33,000	23.69	56.50	-14.07			
JUSTDIAL	20,11,800	23,68,800	17.75	724.60	-1.58			
STAR	20,84,400	24,43,200	17.21	394.65	-4.12			
Long Unwinding → Open Interest	→ Price							
Scrip	Prev. OI	Cur. OI	% Chg. Ol	LTP	Price % Chg			
OFSS	2,80,200	2,70,900	-3.32	3177.60	-0.32			
HINDZINC	76,22,400	73,63,200	-3.40	245.05	-0.26			
DISHTV	8,80,32,000	8,50,08,000	-3.44	27.20	-5.23			
BERGEPAINT	27,74,200	26,46,600	-4.60	318.15	-0.08			



Disclaimer:

The Information provided by SMS or in newsletter or in any document has been prepared by Shah Investor's Home Ltd (SIHL). The Information provided by SMS or in newsletter does not constitute an offer or solicitation for the purchase or sale of any financial instrument or as an official confirmation of any transaction. The information contained herein is from publicly available data or other sources believed to be reliable, but we do not represent that it is accurate or complete and it should not be relied on as such. SIHL or any of its affiliates/ group companies shall not be in any way responsible for any loss or damage that may arise to any person from any inadvertent error in the information contained in this report or SMS. This Information provided by SMS, reports or in newsletter is provided for assistance only and is not intended to be and must not alone be taken as the basis for an investment decision. The user assumes the entire risk of any use made of this information. Each recipient of this Information provided by SMS, report or in newsletter should make such investigation as it deems necessary to arrive at an independent evaluation of an investment in the securities of companies referred to in this information provided by SMS, report or in newsletter (including the merits and risks involved), and should consult his own advisors to determine the merits and risks of such investment. The investment discussed or views expressed may not be suitable for all investors. This information is strictly confidential and is being furnished to you solely for your information.

The information should not be reproduced or redistributed or passed on directly or indirectly in any form to any other person or published, copied, in whole or in part, for any purpose. The information provided by report or SMS is not directed or intended for distribution to, or use by, any person or entity who is a citizen or resident of or located in any locality, state, country or other jurisdiction, where such distribution, publication, availability or use would be contrary to law, regulation or which would subject SIHL and affiliates/ group companies to any registration or licensing requirements within such jurisdiction. The distribution of this Information provided by SMS or in newsletter in certain jurisdictions may be restricted by law, and persons in whose possession this Information provided by SMS or in newsletter comes, should inform themselves about and observe, any such restrictions. The information given or Information provided by SMS, report or in newsletter is as of the date of the issue date of report or the date on which SMS provided and there can be no assurance that future results or events will be consistent with this information. This information is subject to change without any prior notice. SIHL reserves the right to make modifications and alterations to this statement as may be required from time to time. However, SIHL is under no obligation to update or keep the information current.

Nevertheless, SIHL is committed to providing independent and transparent recommendation to its client and would be happy to provide any information in response to specific client queries. Neither SIHL nor any of its affiliates, group companies, directors, employees, agents or representatives shall be liable for any damages whether direct, indirect, special or consequential including lost revenue or lost profits that may arise from or in connection with the use of the information. Past performance is not necessarily a guide to future performance. The disclosures of interest statements incorporated in the Information provided by SMS, report or in newsletter are provided solely to enhance the transparency and should not be treated as endorsement of the views expressed in the report. The analyst for this report certifies that all of the views expressed in this report accurately reflect his or her personal views about the subject company or companies and its or their securities, and no part of his or her compensation was, is or will be, directly or indirectly related to specific recommendations or views expressed in this report.

About Us:

Shah Investor's Home Ltd (SIHL) is an ISO 9001:2008 Certified financial Services Company established in 1994 at Ahmadabad, Gujarat. Customer satisfaction is guaranteed through our diversified product portfolio, professional management and customer first attitude. SIHL was the first broking house in Gujarat with membership in National Securities Depository Ltd (NSDL) and was the first broking name providing services in NSE F&O in Ahmedabad. Today, SIHL ranks among the top most players in Gujarat in retail stock broking area with 45 branches, 350 franchisee across India and providing service to more than 1,25,000 clients.